February 2015

Trends in Achievement and Attainment Since We've Had Annual Testing, Transparency, and Serious Accountability for All Groups of Children

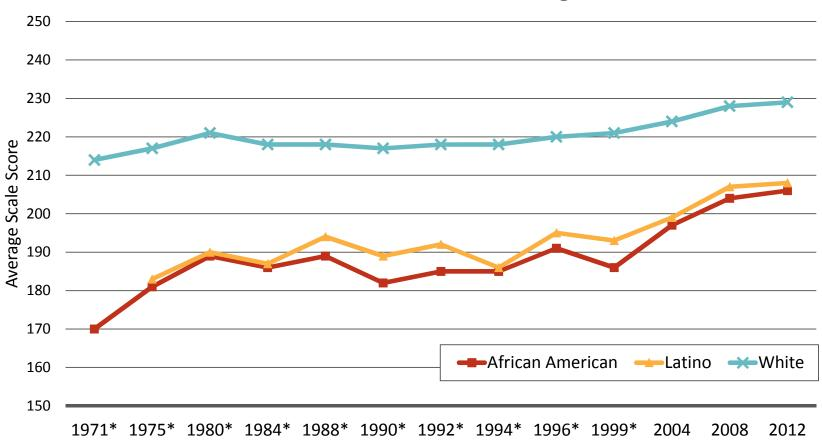
The Education Trust



Since we've had federal requirements for annual testing, full public reporting, and serious accountability for the results of every group of children, achievement among black, Latino, and low-income students has improved.

# Large gains for all groups of students, especially students of color

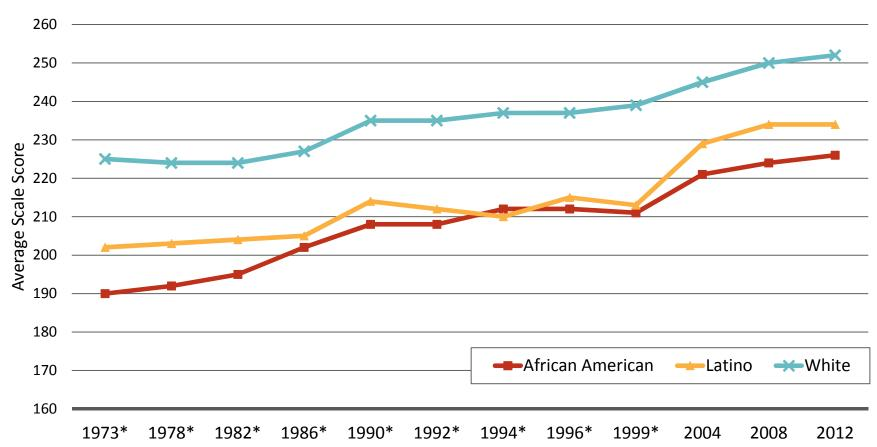
#### 9 Year Olds - NAEP Reading



<sup>\*</sup>Denotes previous assessment format

## Performance rising for all groups of students

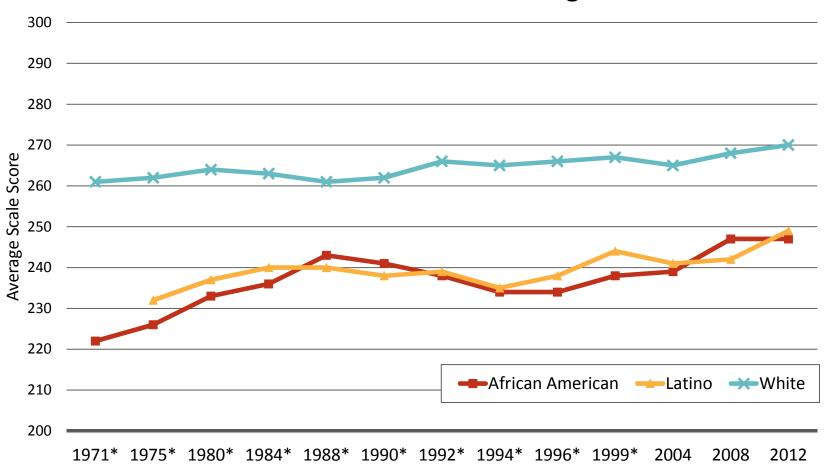
#### 9 Year Olds - NAEP Math



<sup>\*</sup>Denotes previous assessment format

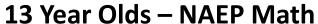
## Record performance for students of color

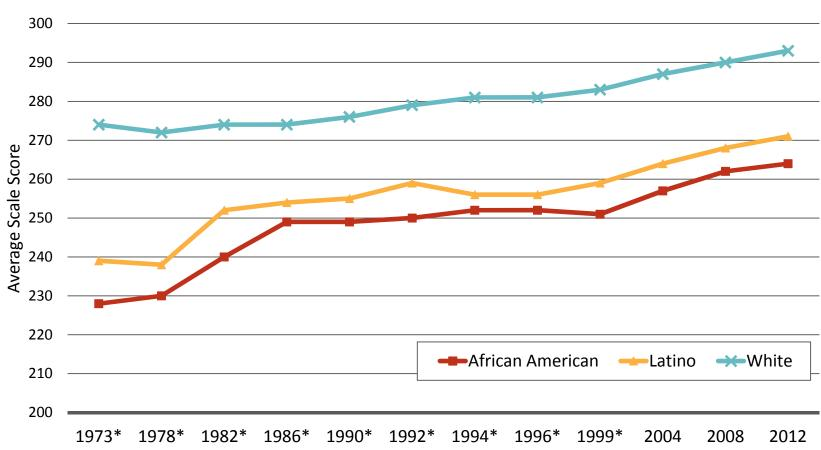
#### 13 Year Olds - NAEP Reading



<sup>\*</sup>Denotes previous assessment format

### Performance for all groups has risen dramatically



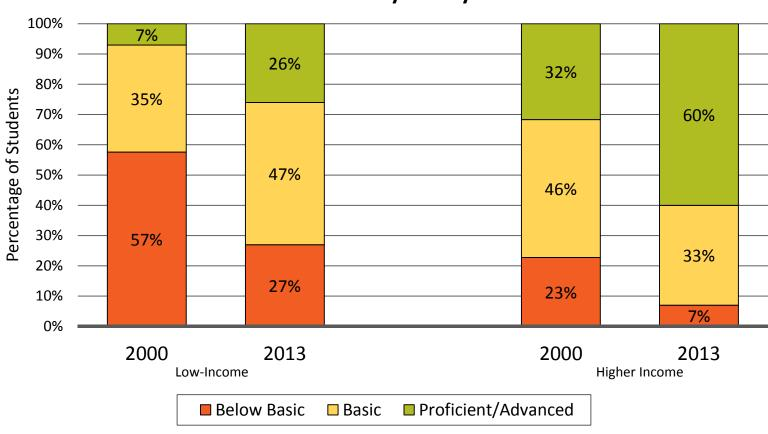


<sup>\*</sup>Denotes previous assessment format

Rising scores translate into big improvements in knowledge and skills for students

## Increased proficiency rates in math

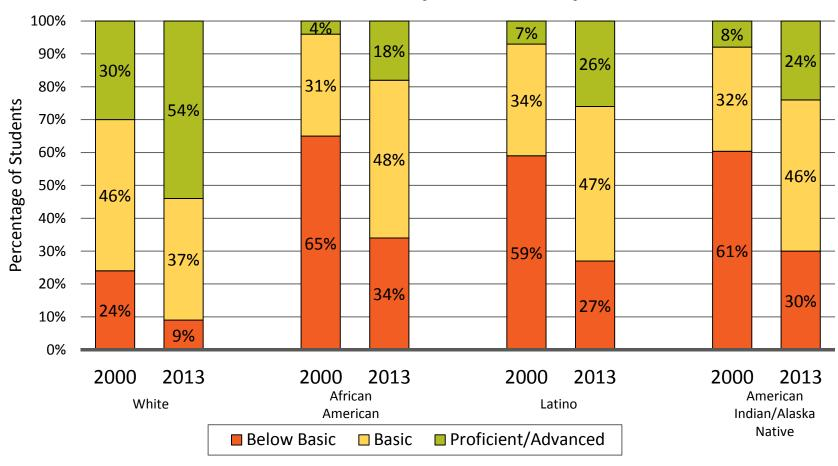
#### **Grade 4 Math – by Family Income**



Source: National Center for Education Statistics, NAEP Data Explorer, http://nces.ed.gov/nationsreportcard/nde/

# For all groups, declines in the percentage of students below the basic level

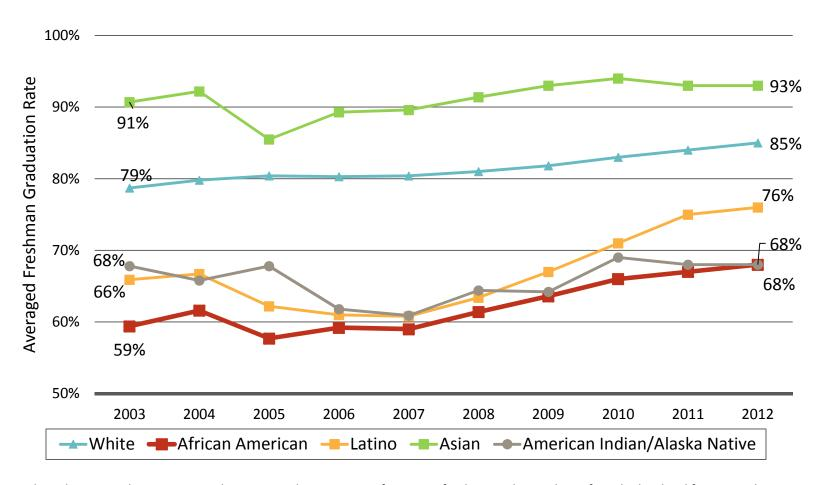
**Grade 4 Math – by Race/Ethnicity** 



Source: National Center for Education Statistics, NAEP Data Explorer, http://nces.ed.gov/nationsreportcard/nde/

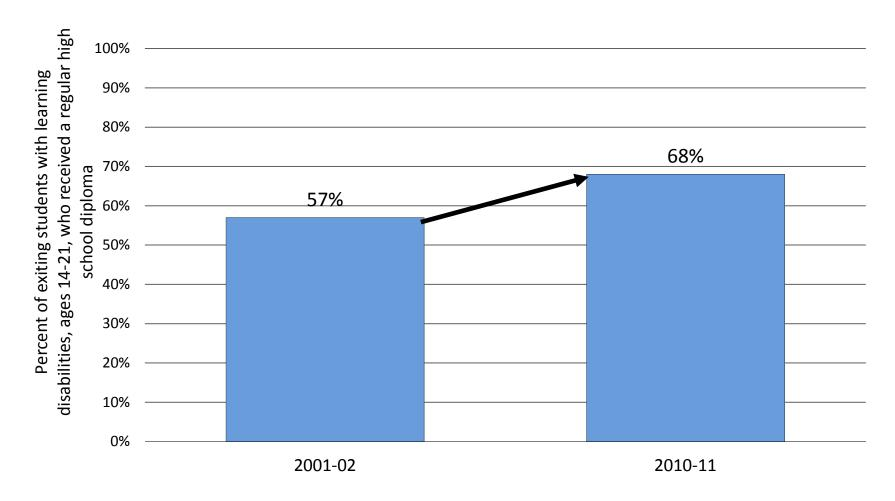
# High school graduation rates are up for most groups

## Rising graduation rates, especially for black and Latino students



Note: Averaged Freshman Graduation Rate is the estimated percentage of entering freshmen who graduate from high school four years later. Source: U.S. Department of Education, National Center for Education Statistics, Common Core of Data, <a href="http://nces.ed.gov/ccd/data\_tables.asp">http://nces.ed.gov/ccd/data\_tables.asp</a>.

# Increasing percentage of students with learning disabilities are earning a regular high school diploma



Source: National Center for Learning Disabilities, 2014, The State of Learning Disabilities, Third Edition, http://www.ncld.org/wp-content/uploads/2014/11/2014-State-of-LD-FINAL-FOR-RELEASE.pdf.

To be clear: policies themselves don't close gaps and raise achievement.

Only the hard work of educators, students, and parents can do that.

But assessment, accountability, and reporting have proven a much-needed source of transparency, pressure, and support.

We can't take our foot off the accelerator now.

And for more information mdeferranti@edtrust.org ljennings@edtrust.org dhall@edtrust.org

